

Arr. Peter Edvinsson

London Bridge


Trad.






^{*} To play in the second position means that you place your left hand fingers so that you play the notes on the second fret with your first finger (index), the notes on the third fret with your middle finger and so on. Try to keep your fingers close to the fretboard as you play to minimize movements!

Second position*





Download more free bass tabs at http://www.capotastomusic.com